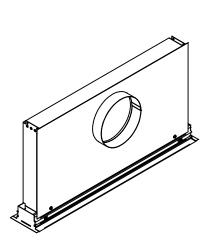
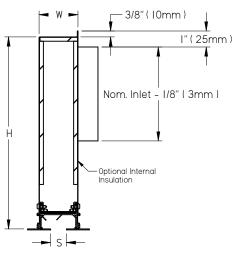


CFT - CUSTOM FLOW INTEGRATED T-BAR MODULE





LENGTH:	
□ 24"	🗆 600mm
🗆 30"	🗆 750mm
🗆 36"	🗆 900mm
□ 48"	🗆 1200mm
□ 60"	🗆 1500mm

Slot Qty.	Н
1	12" (305mm)
2	18" (457mm)

S	Slot Qty.	w	Nominal Inlet					
3			6" (152mm)	8'' (203mm)	10" (254mm)	12" (305mm)	FC - FIELD CUT	
1" (25mm)	1	2 7/16" (62mm)	•	•	0	0	•	
	2	4 3/4" (121mm)		•	•	•	•	
1 1/2" (38mm)	1	3 7/16" (87mm)	•	•	0	0	•	
	2	6 3/4" (171mm)		•	•	•	•	
2" (51mm)	1	4 7/16" (113mm)		•	0	0	•	
	2	8 3/4" (222mm)		•	•	•	•	
2 1/2" (64mm)	1	5 7/16" (138mm)			0	0	•	
	2	10 3/4" (273mm)			•	•	•	
3" (76mm)	1	6 7/16" (164mm)			0	0	•	
	2	12 3/4" (324mm)			•	•	•	

• Available inlet

- Supplied as equivalent flat oval size:
 - 10" (254mm) = 8" x 10 15/16" (203mm x 278mm) 12" (305mm) = 8" x 14 3/32" (203mm x 358mm)

OPTIONAL INSULATION:

□ FF - Fiber-Free Foam Insulation

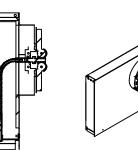
□ CF - Coated Fiberglass Insulation

LEAKAGE OPTION:

□ STANDARD - Standard construction

□ LOW-LEAK - Low leakage construction (gasket applied to plenum endcaps)

OPTIONAL DAMPER:

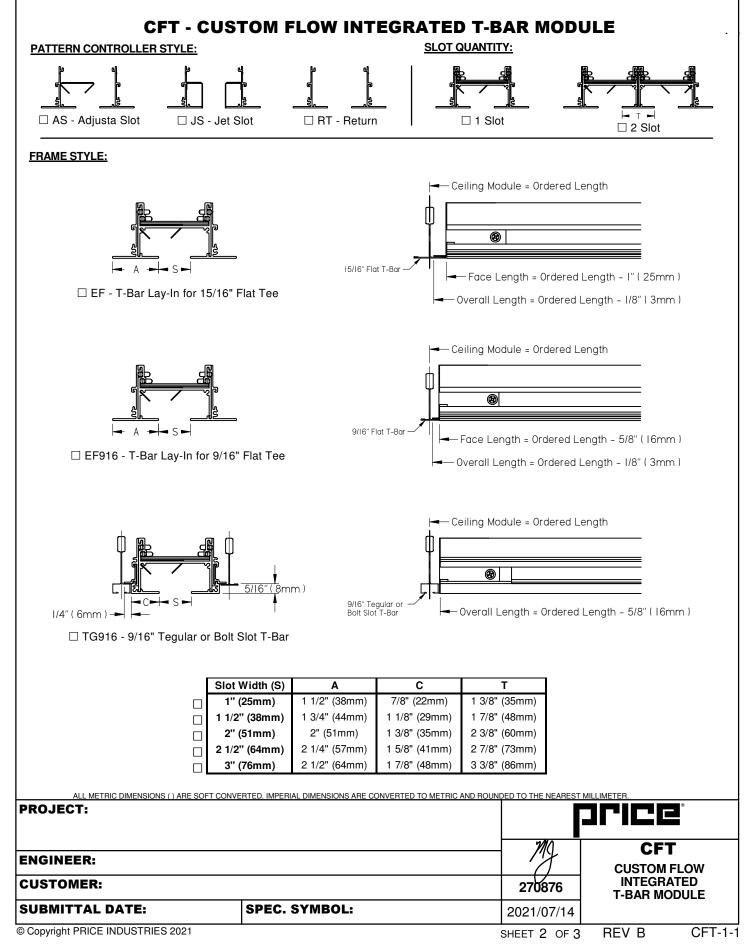


□ VCR8EC - Cable Operated Damper Round inlets only

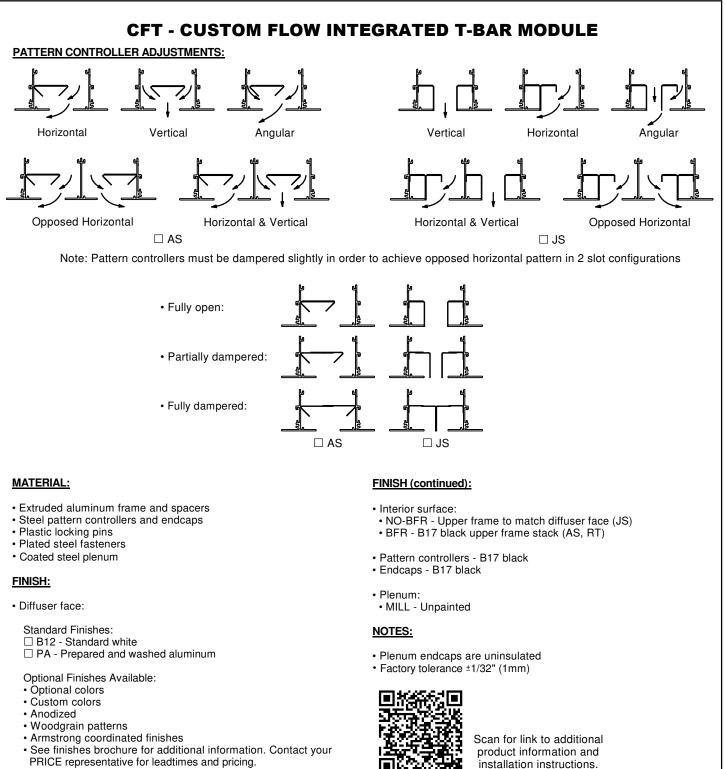
ALL METRIC DIMENSIONS () ARE SOFT	CONVERTED. IMPERIAL DIMENSIONS ARE CONVERTED TO	O METRIC AND ROUNDED TO THE NE		MILLIMETER.		
PROJECT:			price			
ENGINEER:				CFT CUSTOM FLOW INTEGRATED T-BAR MODULE		
CUSTOMER:		27087	′6			
SUBMITTAL DATE:	SPEC. SYMBOL:	2021/07	7/14			
© Copyright PRICE INDUSTRIES 2021		SHEET 1	OF 3	REV B	CFT-1-1	



Submittal Sheet







ALL METRIC DIMENSIONS () ARE SOFT (CONVERTED. IMPERIAL DIMENSIONS ARE CONVERTED T	O METRIC AND ROUND	ED TO THE NEAREST	MILLIMETER.	
PROJECT:		price			
ENGINEER:		19	LOW		
CUSTOMER:		270876	INTEGRATED T-BAR MODULE		
SUBMITTAL DATE:	SPEC. SYMBOL:		2021/07/14		
© Copyright PRICE INDUSTRIES 2021		ç	SHEET 3 OF 3	REV B	CFT-1-1